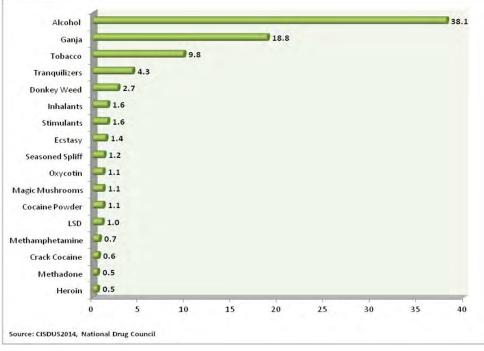
Prevalence of Any Substance Use 2014:

- Among the 17 substances asked about in CISDUS 2014, the most prevalent substance used was *Alcohol*. About 38.1% of students surveyed reported drinking in the past year.
- The second most commonly used substance was *Ganja* (18.8%), followed by *Tobacco* (9.8%), *Tranquilizers* (4.3%), and *Donkey Weed* (local bush) (2.7%)
- The remaining substances were used by 1.6% or less of students.

Percentage of Students reporting Past Year Any Substance Use, CISDUS2014.



* Multiple Substance Use in this report refers to the use of different substances, but not necessarily used in combination with each other (i.e., on the same occasion).

Resources:

To view the Cayman Islands Student Drug Surveys (CISDUS) or other Reports, please visit our web site: www.ndc.ky



NATIONAL DRUG COUNCIL


Units 17 & 18 Caymanian Village P.O. Box 10007 Grand Cayman KY1-1001 Tel: (345) 949-9000 Email: info@ndc.ky

Cayman Islands Student Drug Use Survey CISDUS2014

MULTIPLE SUBTANCES USE* AMONG STUDENTS IN THE CAYMAN ISLANDS 1998-2014



 * Multiple Substance Use in this report refers to the use of different substances, but not necessarily used in combination with each other (i.e., on the same occasion).



Trends in Multiple* Substance Use:

- There was a slight decrease of "no substance use" between 2012 (53.0%) and 2014 (52.4%).
- The percentage of students that restricted their use to tobacco only decreased during the same period.
- Exclusive Ganja use has increased notably over time from 0.5% in 1998 to 6.0% in 2014. Exclusive Alcohol and Ganja use increased from 3.9% in 2012 to 5.8% in 2014.
- Exclusive Tobacco use decreased over the years from 1.1% in 2010 to 0.5 in 2014.
- The consumption of "Exclusive other illicit drugs" increased from 0.8% in 2012 to 1.2% in 2014.

Multiple Substance Use (%) in the Past Year, 1998-2014.

Year	1998	2000	2002	2006	2010	2012	2014
N	(1901)	(2107)	(2158)	(2422)	(2612)	(2928)	(2510)
No Substance Used in the Past Year	54.4	56.3	54.7	47.2	54.1	53.0	52.4
<u>Exclusive</u> Alcohol use	26.5	26.4	25.0	30.3	20.4	20.5	20.1
Exclusive Tobacco use	0.5	0.2	0.1	0.4	11	0.9	0.5
Exclusive Alcohol & Tobacco use	3.1	2.0	1.6	1.7	4.7	3.3	3.1
<u>Exdusive</u> Ganja use	0.5	0.7	0.9	0.6	11	1.7	6.0
Exclusive Alcohol & Ganja	1.6	2.4	3.0	3.9	2.3	3.9	5.8
Exclusive Tobacco & Ganja use	0.2	0.3	0.2	0.2	0.3	0.2	0.5
<u>Exclusive</u> Alcohol & Tobacco & Ganja use	2.3	1.8	2.4	2.5	3.9	3.7	2.3
<u>Exclusive</u> Inhalants use	2.1	2.6	3.3	3.1	1.0	-	0.6
Exclusive Other Illidt Drugs use	1.9	1.4	1.8	1.7	1.1	0.8	1.2
Exclusive Alcohol & Other Illicit Drugs use	1.4	1.2	1.6	1.6	1.3	1.5	1.5

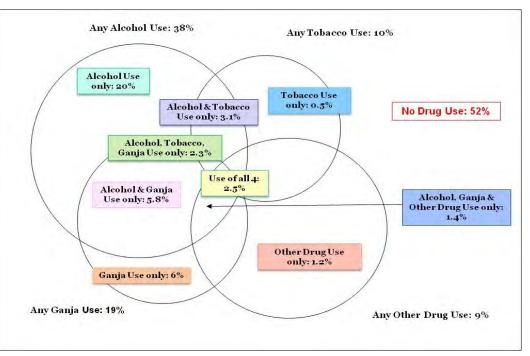
Source: CISDUS2014—National Drug Council

*Multiple Substance Use, 2014:

More than half (52.4%) of all students reported no substance use at all in 2014. About one-fifth (20.1%) of students reportedly used only alcohol. Very few students used Tobacco exclusively (0.5%) and ganja exclusively (6.0%). About 1.2% use another drug exclusively.

Very few students (2.5%) reported using all drugs: alcohol, tobacco, ganja and other illegal drugs. Similar percentage was reported among students that reported use of alcohol, tobacco and ganja exclusively (2.3%). Students that reported the use of alcohol and ganja exclusively was 5.8%.

The Overlap of Alcohol, Tobacco, Ganja and Other Drug Use during the Past Year, CIS-DUS2014 (N=2510).



Source: CISDUS2014-National Drug Council

Note: "Other Drug Use" refers to use of at least one of the 14 drugs: crack. Cocaine, heroin, ecstasy, LSD, methamphetamine, tranquilizers, stimulants, methadone, Oxycotin, donkey weed (local bush), seasoned spliff and magic mushrooms.



* Multiple Substance Use in this report refers to the use of different substances, but not necessarily used in combination with each other (i.e., on the same occasion).